

Series 26Xi

Highly accurate piezoresistive level probe with SDI-12 interface

Features

- · SDI-12 interface
- Protocol V1.3 for process values and configuration
- · Energy-efficient, ideal for battery operated systems
- · Excellent long-term stability
- · For many years of maintenance-free operation

Technology

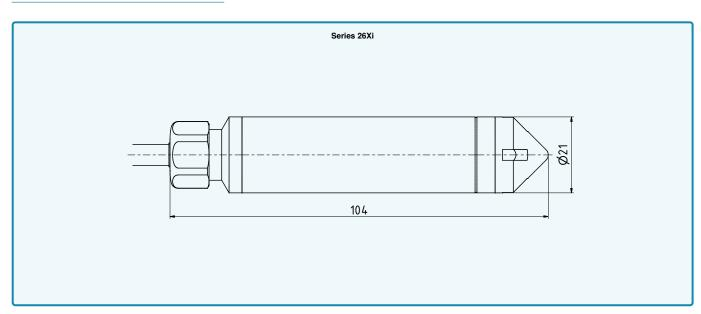
- · Insulated and encapsulated piezoresistive pressure sensor
- · High-quality pressure transducer and tried-and-tested mathematical compensation
- · Robust stainless-steel housing

Typical applications

- · Hydrostatic pressure measurement
- · Level measurement: groundwater, surface water
- · Fill level measurement: water tanks, fuel tanks

Accuracy $\pm\,0,1~\%FS$ Total error band $\pm\,0,25~\%FS~@~0...50~^{\circ}C$ Pressure ranges 0...0,3~to~0...10~bar

SDI-12







Series 26Xi – Specification

Standard pressure ranges

Water column approx.	Relative pressure PR	Absolute pressure PAA	Proof pressure
03	00,3		2
010	01	0,82	3
030	03	0,84	9
0100	010	0,811	30
mH2O	bar rel.	bar abs.	bar
	Reference pressure at atmospheric pressure at 0 bar abs. (vacuum) Reference pressure at Based on reference pres		Based on reference pressure
Note	PAA 0,82 bar: For installations at altitudes greater than 2000 m above sea level, special measuring ranges are required.		

Performance

Pressure

Accuracy @ RT (2025 °C)	≤±0,1 %FS	Non-linearity (best fit straight line, BFSL), pressure hysteresis, non-repeatability, zero point deviation and amplification deviation.	
Total error band (050 °C)	≤±0,25 %FS	Max. Deviation within the compensated pressure and temperature range. Experience shows that, outside the compensated temperature range, the total error band in the ambient temperature range is expanded by 0,1 %FS.	
Compensated temperature range	050 °C	Other temperature ranges within -2085 °C are possible.	
Long-term stability	≤±0,15 %FS	Per year under reference conditions, annual recalibration recommended.	
Position dependency	≤±1,5 mbar	Calibrated in vertical installation position with pressure connection facing downwards.	
Resolution	0,002 %FS		
Signal stability	0,01 %FS	Noise-free	
Pressure range reserve	≥±10%		
Note	For pressure ranges < 1 bar, all data apply with reference to a full-range signal (FS) of 1 bar.		

Temperature

Accuracy	≤ ± 1,5 °C	The temperature is measured on the pressure sensor (silicon chip) that
Resolution		sits behind the metallic separating diaphragm.
Note	The data applies within the compensated temperature range.	



Series 26Xi – Specification

Electrical data

Connectivity	digital
Digital interface	SDI-12
Voltage supply	632 VDC
Power consumption (without communication)	< 0,1 mA (sleep mode) < 5,5 mA (active mode)
Interface voltage insulation	± 24 VDC

Start-up time (power supply ON)	<1s
Overvoltage and reverse polarity protection	± 32 VDC
GND case insulation	> 10 MΩ @ 300 VDC

Digital interface

Туре	SDI-12	Half-duplex	
Communication protocols	SDI-12 V1.3		
Identification	Pressure mode + type	Standard settings: bar, °C, bus address 0 Other default settings available on request. Software can be reconfigured by the customer later.	
Units of pressure	bar, mbar, mH20, psi, ftWC, inWC		
Units of temperature	°C, °F, K		
Data type	ASCII		
Baud rates	1,200 bit/s		
Cable length	Up to 250 m	The maximum cable length depends on the number of bus subscribers.	

Electrical connection

Cable for water applications	PR: polyethylene (PE) ø 5,8 mm	Integrated capillary
Cable for water applications	PAA: polyolefin (PE-based) ø 5,8 mm	
O-ble fee feel and in the	PR: TPE-E ø 6,1 mm	Integrated capillary
Cable for fuel applications	PAA: TPE-E ø 4,7 mm	
Standard cable lengths	5 m, 10 m, 15 m, 25 m, 40 m, 100 m	Others on request

Electromagnetic compatibility

CE conformity as per 2014/30/EU (EMC)	EN IEC 61326-1 / EN IEC 61326-2-3 / EN IEC 61000-6-1 / EN IEC 61000-6-2 / EN IEC 61000-6-3 / EN IEC 61000-6-4
Lightning protection (advanced surge protection)	Line-line: 10 kA @ 8/20 μs
in accordance with EN 61000-4-5	Line-CASE: 2 kA @ 8/20 μs



Series 26Xi – Specification

Mechanical data

Materials in contact with media

Housing and optional pressure connection	Stainless steel AISI 316L	Othoro on request	
Pressure transducer diaphragm	Stainless steel AISI 316L Others on request		
Pressure transducer seal (internal)	FKM		
Cable gland seal (internal)	FKM		
End cap	POM		
	PR: polyethylene (PE)	NA - di	
Cable sheath	PAA: polyolefin (PE-based)	Medium: water	
	PR/PAA: TPE-E	Medium: fuels	

Other materials

Pressure transducer oil filling	Silicone oil	Others available on request
---------------------------------	--------------	-----------------------------

Further details

Pressure connection	None (end cap), G1/4 optional	See Dimensions and options
Diameter × length	ø 21 mm × approx. 104 mm	See Diffierisions and options
Weight (excluding cable)	approx. 100 g	


Environmental conditions

Medium temperature range	-2085 °C		
Ambient temperature range	-2085 °C		Icing not permitted
Storage temperature range	-2085 °C		
Protection	IP68	Cable gland	For relative pressure, use a cable with integrated capillary.
Vibration resistance	10 g, 102000 Hz, ± 10 mm	IEC 60068-2-6	
Shock resistance	50 g, 11 ms	IEC 60068-2-27	



Series 26Xi - Dimensions and options

Electrical connections

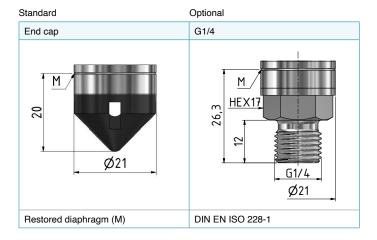


M: marking of diaphragm position

Cable gland		
Cable	SDI-12	
	WH	GND
	RD	SDI-12
	BK	+Vs
	BU	(RS485A)
	YE	(RS485B)
	Shield on CASE	

The RS485 interface has not been activated and is to be understood as a factory-installed interface.

Available pressure connections



Customer-specific options

- · Other compensated pressure ranges
- Other temperature ranges between -20...85 °C
- Other cable sheath materials
- Metal parts that come into contact with media made from Hastelloy C-276 or titanium
- · Modifications to customer-specific applications

Examples of similar products

Series 26X: Highly accurate level probe with RS485 and analog interface

Series 36XW: Level probe with maximum performance and RS485 and analogue interface

Series 36XiW: Level probe with excellent performance and SDI-12 interface

Series 36XW-CTD: Multi-parameter probe with excellent performance and RS485 interface

· Series 36XiW-CTD: Multi-parameter probe with excellent performance and SDI-12 interface

• OEM series: Pressure transducers with digital compensation electronics (e.g. series 10LX or 20SX with thread) for integration into own systems



Series 26Xi - Software, scope of delivery and accessories

Interface

SDI-12 is a tried-and-tested standard for connecting data recording units and digital sensors within the context of environmental monitoring. The SDI-12 interface is optimised for use in battery-operated systems with a data recording unit and several sensors on the same bus. The bus protocol is ASCII-based and standardised. Details of the SDI-12 communication protocols can be found at www.keller-druck.com.

The level probe is only active when the data recording unit communicates with it or when it is recording measurements. In all other cases, the level probe remains in standby mode and, at < 0,1 mA, requires very little electricity.

Standard commands:

- Reading measured values with or without checksums
- · Changing the sensor address
- · Reading identification

Additional commands:

- · Setting pressure and temperature units
- · Configurable zero point and amplification
- Configurable gravitational constant for increased measurement accuracy
- · Programming a user-specific identification
- Configurable continual measurement with adjustable measurement intervals and averaging of up to 8 pressure values

Note: Further details about the interface can be found in the document "SDI-12 A Serial Digital Interface Standard for Microprocessor-Based Sensors" (https://sdi-12.org/specification).

Scope of delivery

KELLER test report	USIT ring	
	0	
Issued by KELLER.	Attached in case of G1/4 pressure connection.	

Accessories

